

# FY 2018 Budget Forecast Overview Joint Budget Forum



- County Manager & Superintendent Opening Remarks 6:00 6:30
- Small Group Discussion and Report-Out 6:30 7:30

#### What are the important priorities that should be considered for the 2018 Arlington County budget?

(20 Minutes for Discussion and 10 Minutes for Reporting out)

- Are there budget items that you would like to see continued in this years budget?
- Are there things funded in the past, that should be changed?
- Are there new areas for consideration?

### What should County and Schools consider when weighing service and/or program reductions, revenues, and/or the impact to taxpayers?

(20 Minutes for Discussion and 10 Minutes for Reporting out)

- What types of efficiencies could potentially be realized during the budget process?
- If needed, what types of things would Arlingtonians be willing to give up?
- Are there potential revenue changes that should be considered?
- What are the areas for future study that would help inform future budgets?

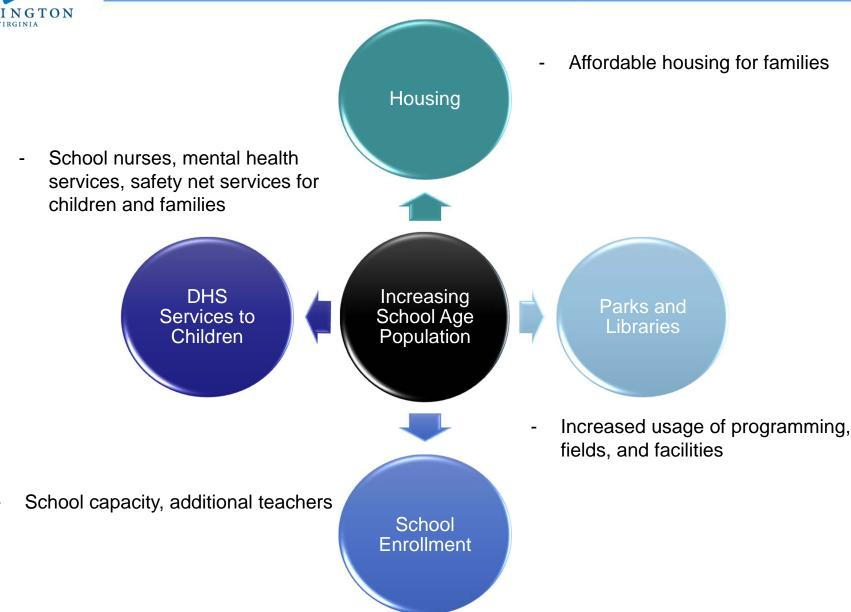
### ARLINGTON

### **Arlington Continues to Grow**



## ARLINGTON

### Growth of School Age Population





### Arlington Outlook

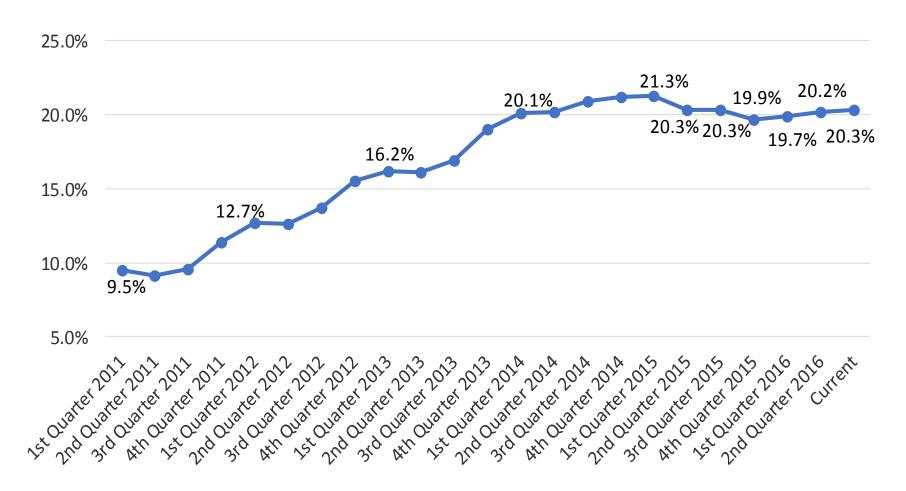
#### Real Estate Trends

- Residential slightly positive 2016 sales & prices up
- Apartments slower growth in rents, some concessions
- Commercial Office continues to be under pressure, vacancy rate still key concern



#### **Arlington Real Estate**

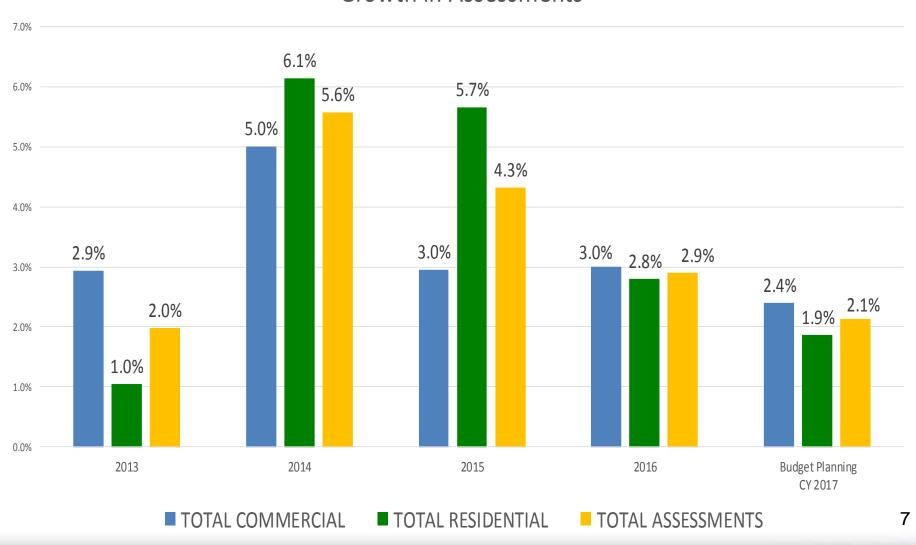
#### Countywide Commercial Vacancy Rate



## ARLINGTON VIRGINIA

#### Real Estate Trends & Forecast

#### Growth in Assessments



### Preliminary FY 2018 Outlook

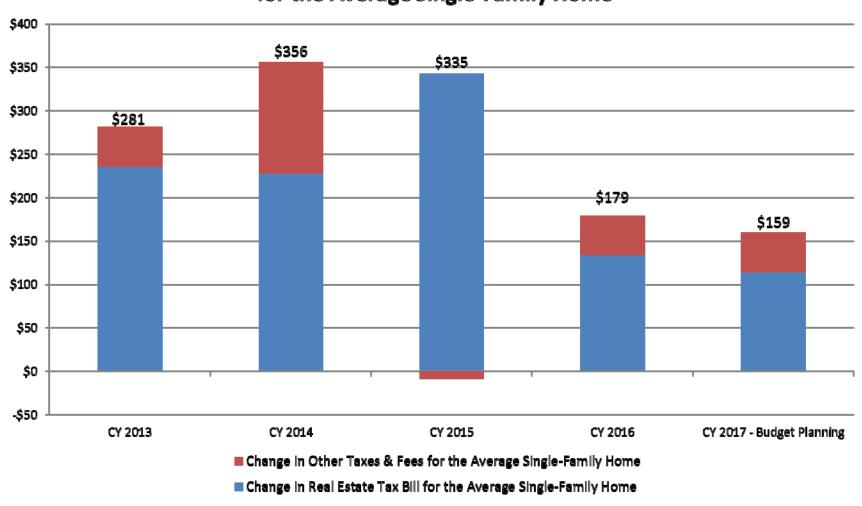


- Other taxes showing slow but positive growth
  - Personal Property & Business Tangibles: increasing
  - Business, Profession & Occupational License (BPOL): increasing
  - Sales, Meals, & Transient Occupancy Tax: flat to slow growth
  - Other local taxes: up 1%
- Minimal growth in fee revenue
- State & Federal flat
  - Concerns about the impact of potential state cuts



#### Impact on the Residential Taxpayer

### Changes in Annual Local Taxes and Fees for the Average Single-Family Home



## ARLINGTON

### County Expenditure Assumptions

## Preliminary Continuing Services Budget Development Assumptions

- Metro: 22% 30% (+\$6.0 \$9.0 million)
- Debt: 3% (+\$2.1 million)
- Contractual Cost Increases (e.g. multi-year contract agreements): 1.5% (+1.1 million)
- Healthcare (rates +7.5%): +\$1.2 million
- Retirement: flat
- Other Post Employment Benefits (OPEB): flat
- Employee Compensation
  - Pay Changes: \$7.5 million

### FY 2018 Funding Pressures

County Budget Gap: \$5.4 million

ARLINGTON

- Revised budget estimates from Metro could increase County Budget Gap
- One-Time Funding for a Variety of Programs Included in the FY 2017 Budget



### Metro Budget Pressures

- WMATA funding gap of \$290 million declining ridership, lower fare revenues, and contractual increases in wages and benefits.
- 2 Primary funding sources for WMATA's operating budget: fare revenues & jurisdictional subsidies
- Timing: General Manager proposed his budget expected budget adoption in March / April 2017.
- Impact to Arlington County:
  - \$6 \$9 million estimated increase
  - Assumes WMATA's proposed fare increases and service adjustments are adopted

### County Support of Schools

- Sharing Local Tax Revenue (46.6%)
- FY 2018 Ongoing Revenue Transfer: \$474.8 million (up from \$464.5 million in FY 2017)
  - Increase of \$10.2 million over FY 2017
  - Funding gap still remains (projected based on Schools forecast)
- Additional Support (approx. \$7-\$8 million) Through:
  - School Resource Officers
  - School Health Nurses & Services
  - Crossing Guards

ARLINGTON

- DHS Programs Helping Children & Families
- Fields, & Maintaining Safe Routes to Schools

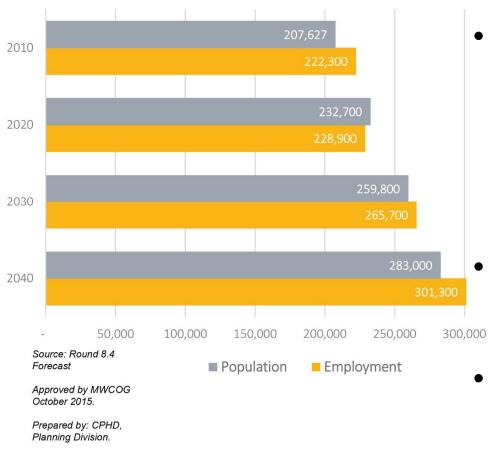




#### **Population Trends**



#### TOTAL POPULATION AND EMPLOYMENT FORECASTS



#### Population growth continues

- 6.1% between 2010 & 2016
- Projected to grow by 62,600, or 28% through 2040

#### Population characteristics

- Ages 25-34 represent the largest distribution at 27.1% & fastest growing age group
- Those 55+ make up 19% of Arlington's population & are the 2<sup>nd</sup> fastest growing age group
- Diverse population as of 2010, 36% of residents were Hispanic/Latino, African-American, Asian or Multi-racial

#### Student enrollment growth

- 2.9% to 5.2% per year for the past 5 years
- Enrollment growth trend expected to continue

#### Employment growth

- Projected to grow by 90,300 jobs, or 43% through 2040
- More private office space than the downtowns of Los Angeles, Dallas, Denver, Seattle, or Atlanta.

## FY 2018 Budget Guidance

## Balanced budget that assumes continuation of current service levels within existing tax rate

- Explore further collaborations with APS and regional collaborations and partnerships
- Provide for an enhanced public Engagement process

#### Present options for:

- A. Program and personnel reductions or eliminations if the Manager is not able to present a balanced budget within the existing tax rate, or
- B. Tax rate reductions if the Manager is able to present a balanced budget with a surplus at the existing tax rate, or
- C. A possible tax rate increase to meet extraordinary needs of WMATA and/or APS

#### Manager directed to:

- A. Identify tax and fee rate adjustments
- B. Provide recommendations for changes to the Real Estate Tax Relief Program based on the feedback from working group
- C. Report back on the status of the consultant reviewing employee compensation and benefits, and on options for increasing childcare provisions for Arlington County employees.



### **Budget Balancing Strategies**

- Ideas pursued in prior years
- Departmental budget reductions
- Additional efficiencies
- County Board & public input



#### **Challenges & Opportunities**

- How do we deliver services to our changing Arlington population?
- Challenges associated with increasing school enrollment and Metro
- Continuing to grow our local economy & lower office vacancy rates
- Board priority / master plan areas (e.g. affordable housing, public safety)



#### Next Steps

- Manager preparing Proposed budget to meet County Board guidance in December / January
- Preliminary real estate tax assessments in early January
- Manager's FY 2018 Proposed Budget February 25
- Public Budget and Tax Rate Hearings March 28 & March 29
- Budget Adoption April



- County Manager & Superintendent Opening Remarks 6:00 – 6:30

- Small Group Discussion and Report-Out

6:30 - 7:30

What are the important priorities that should be considered for the 2018 Arlington County budget?

(20 Minutes for Discussion and 10 Minutes for Reporting out)

- Are there budget items that you would like to see continued in this years budget?
- Are there things funded in the past, that should be changed?
- Are there new areas for consideration?

### What should County and Schools consider when weighing service and/or program reductions, revenues, and/or the impact to taxpayers?

(20 Minutes for Discussion and 10 Minutes for Reporting out)

- What types of efficiencies could potentially be realized during the budget process?
- If needed, what types of things would Arlingtonians be willing to give up?
- Are there potential revenue changes that should be considered?
- What are the areas for future study that would help inform future budgets?



# FY 2018 Budget Forecast Overview Joint Budget Forum